



AGEING

PRODUCTS	RECOMMENDED ESSENTIALS	FOR A CLIENT ON A BUDGET
<p>CLEANSERS For normal skin UltraCleanse For sensitive skin BioCleanse</p> <p>SERUMS Essential daily actives Ultimate A Vitamin B Pure C Crystals <i>or</i> Suprema- C <i>and</i> Target actives SuperSerum ImprovEyes Day ImprovEyes Night</p> <p>MOISTURISERS ÜberZinc (moisturiser with 21% zinc oxide) ReClaim (age management moisturiser) HyDrolock (intense night hydrator) B-Juvenate (Vitamin B3 body lotion) Elastense (neck and décolletage lifting and firming cream)</p> <p>FACIAL SPRAY Enviroshield (pollution & Infrared defence spritz)</p> <p>MAKE UP Synergie Minerals Make Up</p> <p>SKINCARE KIT A-Zinc Essentials Kit Ultimate Anti-Ageing Kit</p> <p>ADDITIONAL CARE:</p> <p>EXFOLIATION ReVeal (exfoliating serum) MediScrub (mineral scrub)</p> <p>HOME CARE Rejuvaderm Home Roller MasquErase (anti-ageing mask)</p> <p>CLINICAL TREATMENTS Enzyme Hydropeel Lactic and Salicylic Peels</p>	<ul style="list-style-type: none"> • UltraCleanse/ BioCleanse • Ultimate A • Vitamin B • Pure C Crystals* • Suprema C • SuperSerum • ReClaim • ImprovEyes Day • ImprovEyes Night • Rejuvaderm Home Roller • ÜberZinc • Synergie Minerals • Enviroshield <p><i>* It is recommended for that SuperSerum is used to dissolve Pure C Crystals.</i></p>	<ul style="list-style-type: none"> • Ultracleanse/Biocleanse • SuperSerum • ReClaim • Synergie Minerals Foundation



AGEING DAILY REGIMEN

DAILY ROUTINE FOR AGEING SKIN

AM

Step 1 | Cleanse with **UltraCleanse/BioCleanse**

Step 2 | For best results, roll using the **Rejuvaderm Home Roller** to increase penetration of active ingredients.

Step 3 | Tap **Pure C crystals** into container lid. Then in the palm of your hand, mix the crystals with **SuperSerum** (1 part crystals to 4 parts serum).

Step 4 | Gently dab **ImprovEyes Day** serum under and around the eye

Step 5 | Pat into skin one pump of **ÜberZinc** protective moisturizer or **ReClaim** and **Synergie Minerals**

PM

Step 1 | Cleanse with **UltraCleanse/BioCleanse**

Step 2 | For best results, roll using the **Rejuvaderm Home Roller** to increase penetration of active ingredients.

Step 3 | Apply one pump of **Ultimate A** serum over face and neck.

Step 3 | Apply one pump of **Vitamin B** serum over face and neck.

Step 4 | Gently dab **ImprovEyes Night** under and around the eye

Step 5 | Apply one pump of **ReClaim** moisturiser over face and neck area.

DAILY ROUTINE FOR AGEING SKIN ON A BUDGET

AM

Step 1 | Cleanse with **UltraCleanse/BioCleanse**

Step 2 | Apply onto skin one pump of **SuperSerum** serum

Step 3 | Massage into skin one pump of **ReClaim** moisturiser

Step 4 | Apply and protect skin with **Synergie Minerals Make Up**


PM


Step 1 | Cleanse with **UltraCleanse/BioCleanse**


Step 2 | Apply onto skin one pump of **SuperSerum** serum

Step 3 | Massage into skin one pump of **ReClaim** moisturiser


KEY


 For all skin types


 For ageing skin

 For Rosacea / sensitive skin

 For hyperpigmentation/ Melasma

 For oily/ acneic skin

 For dry skin

 For pre/ post treatment